2531 32-Point Form-A Relay Output Module





Description

The 2531 32-Point Form-A Relay Output Module provides 16 or 32 Form-A outputs isolated in groups of eight for the CTI 2500 Series® or Simatic® 505 I/O base. The module uses relay output circuits to switch on or off external devices such as pilot lamps, motor starters, or solenoids. The 2531 is designed to switch externally supplied 15 to 240 VAC and 15 to 30 VDC. The internal logic signals are isolated from the external outputs to 2100 VDC.

Features

- CTI 2500 Series® or Simatic® 505 base format
- 16 or 32 Form A relay outputs
- Replaces Siemens® 505-4932 with no rewiring
- Isolated 3000 VDC group-to-group
- Isolation in groups of 8
- Wide 15-240 VAC and 15-30 VDC output range
- 4.0 Amps per output
- Individually fused outputs

Specifications

Outputs per module: 16 or 32

Isolation: 2100 VDC channel-to-backplane

3000 VDC group-to-group **Output voltage:** 15 - 240 VAC

15 - 30 VDC

Indicators: 32 individual LEDs
Maximum output current:
4A per point (resistive)
8A per group (resistive)

Switching rate: 5 ops/sec (no load),

0.5 ops/sec (rated load)

Type of contact: Form A

Type of outputs: Individually fused
Minimum contact load: 10mA @ 5 VDC

Contact life:

@ full rated current, 4A = 400,000 cycles

@ 2A = 1,000,000 cycles

Backplane Power: 1.7 Watts

User Power Supply: 24VDC +10%
600 mA (all outputs ON)

Fuses: field replaceable for each channel. The module uses 32, 5 amp, 250V, 1 amp, 250V, Littelfuse #215.005 Littelfuse #217.001 Schurter #0001.2511 Schurter #034.1516

Connector: Removable 2500-40F required for new installations. The connector is ordered separately.

Wire Gauge: 14 - 22 AWG Module Size: Single-wide

Agency Approvals:

UL, UL-Canada, CE, Class 1 Div 2 Shipping Weight: 1.5 lb. (0.68 Kg)

Additional Product Information:

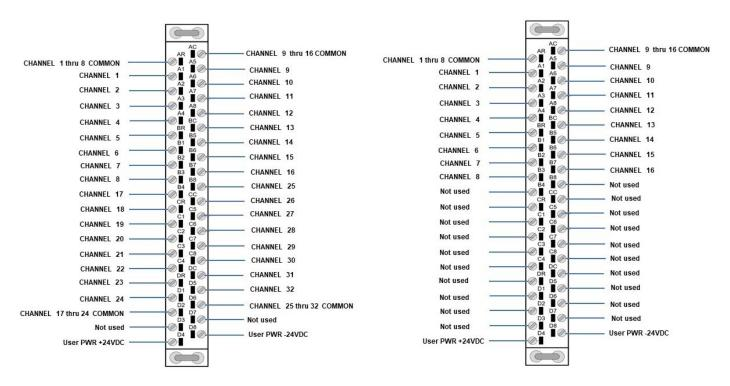
On CTI's Website you will find links to the 2500 Series Std Environmental Specifications and the UL Agency Certificates of Compliance.

ROCK SOLID PERFORMANCE. TIMELESS COMPATIBILITY.



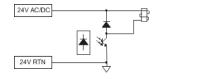
Control Technology Inc.

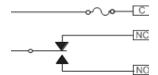
2531 32-Point Form-A Relay Output Module



2531 32-Point Mode 8 Outputs/ Common Wiring Connector

2531 16-Point Mode 8 Outputs/ Common Wiring Connector





Typical Internal Circuit



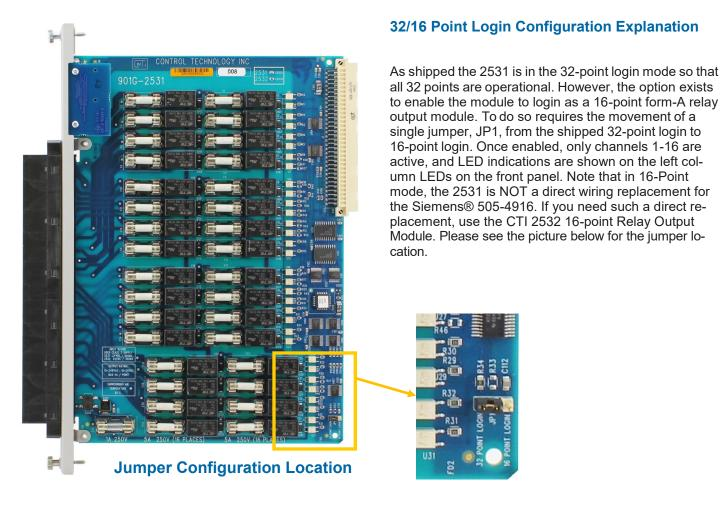
CAUTION - Non-Hazardous Areas/Hazardous Areas

·	WARNING – EXPLOSION HAZARD. DO NOT REMOVE OR REPLACE WHILE CIRCUIT IS LIVE UNLESS THE AREA IS FREE OF IGNITIBLE CONCENTRATIONS.	AVERTISSEMENT – RISQUE D'EXPLOSION. NE PAS RETIRER NI REMPLACER PENDANT QUE LE CIRCUIT EST SOUS TENSION À MOINS QUE L'EMPLACEMENT NE SOIT EXEMPT DE CONCENTRATIONS INFLAMMABLES.
	WARNING – EXPLOSION HAZARD. DO NOT REMOVE OR REPLACE FUSE WHEN ENER- GIZED.	AVERTISSEMENT - RISQUE D'EXPLOSION. NE PAS RETIRER NI REMPLACER UN FUSIBLE SI L'APPAREILLAGE EST SOUS TENSION.

Turn off power to the system before replacing fuses either in power supplies or IO modules. Refer to Product Bulletin or Installation and Operation Guide for specific information on the correct fuse for replacement. If there are any questions please contact CTI support. Fuses should only be replaced by qualified technicians.

ROCK SOLID PERFORMANCE. TIMELESS COMPATIBILITY.

2531 32-Point Form-A Relay Output Module



WARNING:

The module must not be inserted into the I/O rack while rack power is applied.

NOTE:

Remove field wiring connector before changing jumper selection.